

WITH YOU TODAY



Justin WESTCOTT

Head of Technology EMEA

Edelman



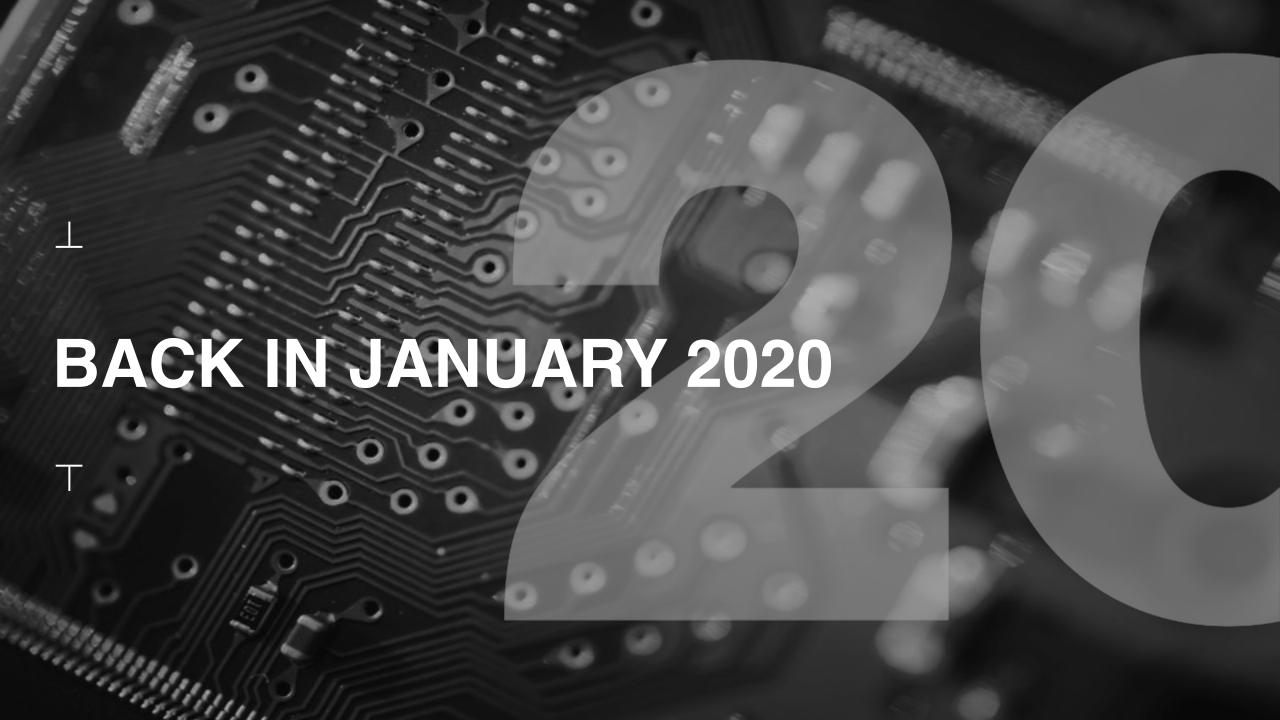
Alexandre FAURE

MD, Head of Integrated Services

Elan Edelman



Yoni LAWSON
Head of Technology
Elan Edelman



20th ANNUAL EDELMAN TRUST BAROMETER

Methodology

Online survey in 28 markets

34,000+ respondents total

All fieldwork was conducted between October 19 and November 18, 2019

28-market global data margin of error: General population +/- 0.6% (N=32,200), informed public +/- 1.2% (N=6,200), mass population +/- 0.6% (26,000+), half-sample global general online population +/- 0.8% (N=16,100).

Market-specific data margin of error: General population +/- 2.9% (N=1,150), informed public +/- 6.9% (N = min 200, varies by market), China and U.S. +/- 4.4% (N=500), mass population +/- 3.0% to 3.6% (N =min 736, varies by market).

Gen Z MOE: 28-market = +/- 1.5% (N=4,310) Market-specific = +/- 5.3 to 10.5% (N=min 88, varies by market).

General Online Population

1,150 respondents per market

Ages **18+**

All slides show general online population data unless otherwise noted




Informed Public

500 respondents in U.S. and China; **200** in all other markets

Represents 17% of total global population

Must meet 4 criteria

- Ages **25-64**
- College-educated
- In top **25%** of household income per age group in each market
- Report significant media consumption and engagement in public policy and business news



2020 Gen Z oversample

250 respondents age 18-24 per market



Mass Population

All population not including informed public

Represents **83%** of total global population



TRUST ESSENTIAL FOR FUTURE SUCCESS

20 years of Edelman research on trust

 \vdash

- 2M+ respondents
- 400+ companies
- 80k employee reviews
- Interviews with 50+ business leaders
- 23M measures of trust
- Review of 150+ academic articles and 80+ models of trust
- Trust and stock price analysis for 80 companies

Trust matters to...

Consumers

Trusted companies have stronger consumer buyers and advocates

Employees

Trust drives workplace recommendations

Regulators

Trusted companies have greater license to operate

Investors

Trusted companies are more likely to receive institutional investment

Resilience against risk

Trusted companies are more resilient in the face of crisis

The market

Trusted companies' stock outperform their respective sectors

Media coverage

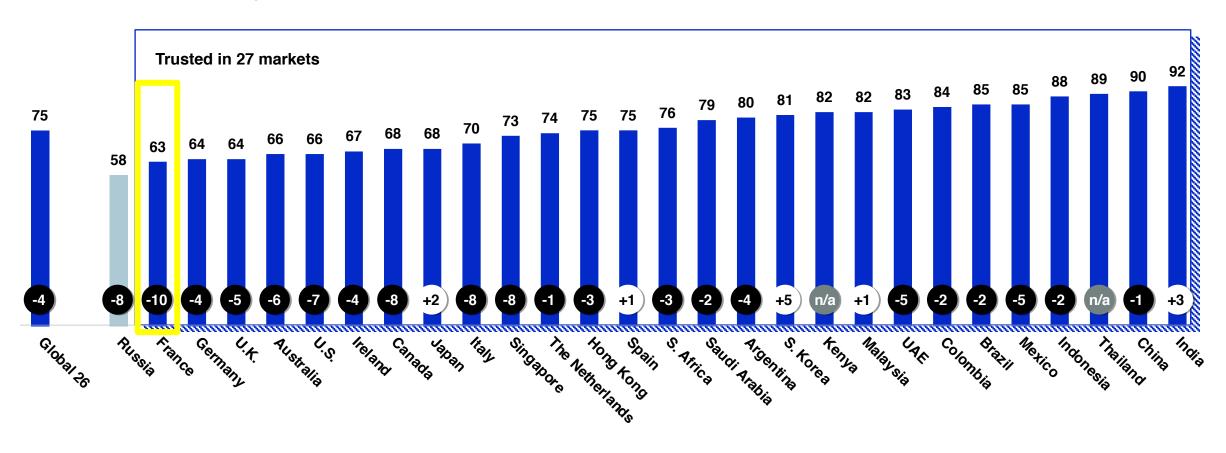
Trusted companies are more immune to the media cycle



TRUST IN TECHNOLOGY DECLINES IN 21 OF 26 MARKETS



Percent trust in technology



WORRY TECHNOLOGY IS OUT OF CONTROL

Percent who agree

The pace of change in technology is **too fast**

I worry technology will make it impossible to know if **what people are seeing or hearing is real** Government does not understand emerging technologies enough to regulate them effectively

Trust in technology 2019-2020

Global 26

-4

Largest declines in:

66%

61%

France

-10

Canada, Italy, Russia, Singapore

-8

U.S.

-7

Australia

-6

2020 Edelman Trust Barometer. CNG_POC. For the statements below, please think about the pace of development and change in society today and select the response that most accurately represents your opinion. 9-point scale; top 4 box, fast. 28-mkt avg. ATT_MED_AGR. Below is a list of statements. For each one, please rate how much you agree or disagree with that statement. 9-point scale; top 4 box, agree. 28-mkt avg. PER_GOV. How well do you feel the government is currently doing each of the following? 5-point scale; bottom 3 box, not doing well (data excludes DK responses). 25-mkt avg. (data not collected in China, Russia, and Thailand). TRU_IND. Please indicate how much you trust businesses in each of the following industries to do what is right. 9-point scale; top 4 box, trust. 26-mkt avg. All questions asked of half of the sample among the general population.

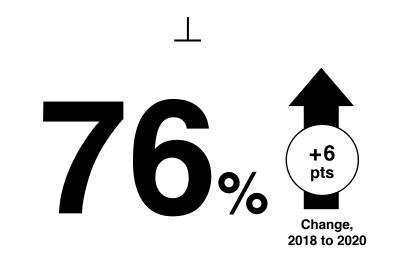
WORRY ABOUT QUALITY INFORMATION

Percent who agree

The media I use are **contaminated** with untrustworthy information

I worry about false information or **fake** news being used as a weapon



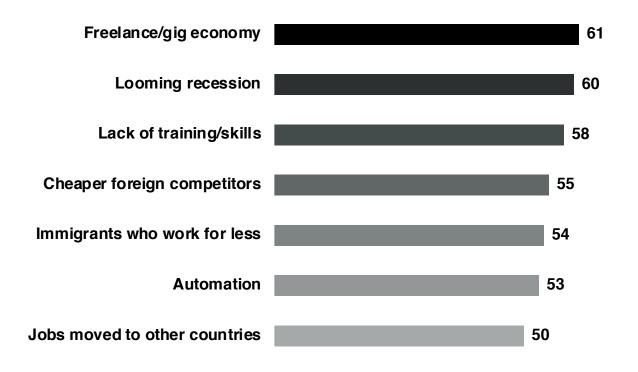


WORRY ABOUT THE FUTURE OF WORK

Percent of employees who worry about job loss due to each issue

I worry about **losing my job**due to one or more of these causes

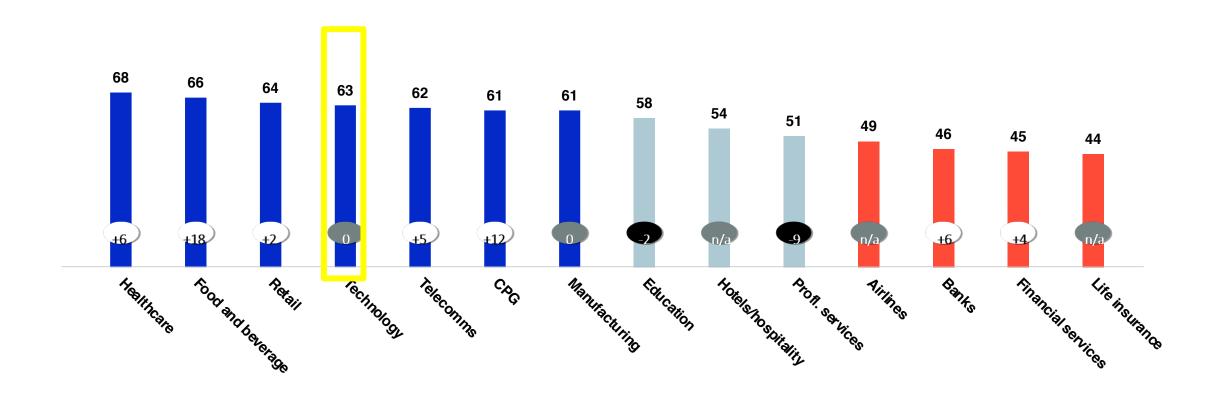
83%



TRUST IN TECHNOLOGY STABLE

Distrust Neutral Trust Change, Jan 2020 to May 2020

In May, trust in technology was stable in France while other sectors progressed





TRUSTINTECH 01 00000100 IN THE BALANCE 10000111 00101011 00





00010101 00100011 01001

10010 00011011 00110001 00









DONALD TRUMP: "AIDS





France just made it illegal to answer work emails after 6 pm: f-st.co/ELIKb6x

11:48 PM - 10 Apr 2014



☆☆☆☆ Multi Mode Slimming and Skin Firming Machine

Reviewed in the United Kingdom on 9 July 2020

Verified Purchase

Now I can't say I'm overly convinced by these machines yet my partner is and uses a smaller unit for her face a few times a week, she's also convinced and this time accurately that we've both put on some weight since being stuck indoors and so she saw this and begged me to get one, apparently for us both to use.

This listing has ended.







DIGITAL DARWINISM IN ACTION






PURPOSE AMPLIFICATION










HEY THERE!

SOCIAL SELLING



MICRO TO MACRO

SO MUCH SO THAT PEOPLE WHO ARE NOT SINGLE PARENTS ARE TELLING ME THEY HAVE FROLO FOMO!



Send Message

By our Editor @jessicaedavis



A letter to those grieving in isolation this Mother's Day: you aren't alone

@griefnetwork

Send Message

MAKE DIGITAL A NEW FRONTIER FOR TRUST

TECHNOLOGY: CATALYST FOR POSITIVE CHANGE



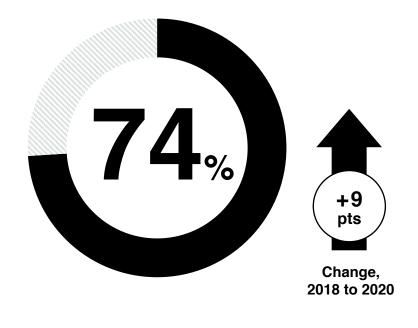
CEOS MUST LEAD

Percent of tech employees who agree

It is important that my employer's CEO speak out on one or more of these issues Tech employees 86 Training for jobs of the future 87 **Automation's impact on jobs** Ethical use of tech 85 83 Income inequality **Diversity** 80 Climate change **78 70 Immigration**

Percent who agree

CEOs should take the lead on change rather than waiting for government to impose it



2020 Edelman Trust Barometer. CEO_ISS. How important is it to you that the CEO or head of the organization you work for speaks out publicly about each of the following issues? 9-point scale; top 4 box, important. Question asked of those who are an employee (Q43/1). Issues is a net of codes 1-7. General population employees and employees in the technology industry, 28-mkt avg. CEO_AGR. Thinking about CEOs, how strongly do you agree or disagree with the following statement? 9-point scale; top 4 box, agree. Question asked of half of the sample. General population, 25-mkt avg.





TACKLING DIGITAL DIVIDE

« Notre économie et nos services publics n'ont pas encore accompli leur mue comportementale vers le numérique. Qu'il s'agisse des problèmes d'accès aux plateformes publiques d'animation pédagogique en ligne pour les élèves, des manques criants en matière de e-santé, de l'impossibilité institutionnelle de vote numérique qui aurait permis la bonne tenue des élections municipales etc. La crise a révélé l'impréparation de notre société ainsi que les inégalités, notamment territoriales, dans notre capacité à mobiliser les outils numériques ».

Pierre-Marie Lehucher, Président de TECH IN France

SAFEGUARDING TRUST IN TECH

1.

Exemplarity

Beyond products/solutions, demonstrate respect for employees, communities and the planet 2.

Collaboration

Join forces with other brands, industries, scholars, governments, local authorities to solve issues 3.

Tech For Good

Focus on solving the issue of digital divide exacerbated by the pandemic



